## Multiple installation options

MagnaClean® DualXP's in-line design and 360° rotational connectors provide multiple installation options for both vertical and horizontal pipework. This ensures greater flexibility within tight working environments.

















Maximum working pressure: 6 bar

Maximum working temperature: 95°C

Flow rate: Recommended rate for optimum capture up to 100 litres per minute

**Volume:** 2.43 litres (when telescopic connectors are retracted)



#### **FOR BEST RESULTS**

Install and service with MC1+ Protector, the advanced system inhibitor from ADEY, Europe's largest water treatment manufacturer for central heating systems.

# MagnaClean®

Dual XP

Installation and servicing instructions

## MagnaClean DualXP

MagnaClean DualXP delivers exceptional protection against the damaging effects of black iron oxide sludge and non-magnetic debris. The unique design makes it a leader in its class giving professional installers a dedicated filter bridging the gap between ADEY's extensive domestic filter range, which is installed in more than three million UK homes, and the company's heavy duty commercial filters.

IMPORTANT Follow the Standard Electrical Best Practice guidelines when installing a *MagnaClean* filter. A copy of these guidelines can be found at: www.hse.gov.uk/electricity

The inlet and outlet on *MagnaClean DualXP* are reversible and there is no flow restriction. Following installation, don't forget to complete the warranty card. Alternatively, complete the registration online at adey.com/warranty



**ADEY**®

Telephone: +44 (0)1242 546717 Email: info@adey.com

adey.com

oduced from recycled materia A carbon neutral company





#### Installation

#### Exceptional protection for 11/2" or 11/4" light commercial heating systems

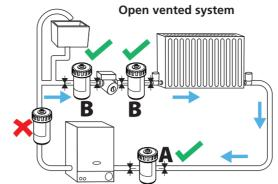
MagnaClean® DualXP has been developed by the industry leading and multi-award winning company that pioneered magnetic filtration within this sector. ADEY's filters are already protecting more than three million heating systems in the UK.

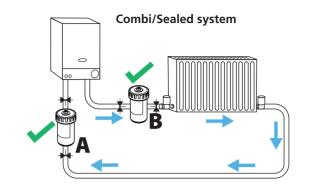
MagnaClean DualXP can be installed anywhere on the main circuit. However, to achieve the best level of protection for the boiler, it is recommended to install the filter after the last radiator on the system and before the boiler. It is important to install valves either side of the MagnaClean DualXP. Isolation valves and fittings for copper pipework not included.

The following instructions are designed to support engineers in the safe and effective installation and servicing of *MagnaClean DualXP* and should be followed at all times.

Any queries should be directed to your supervisor or ADEY direct on **01242 546717**.

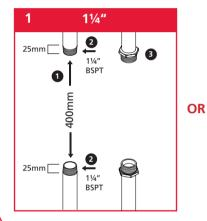
MagnaClean DualXP is suitable for both domestic heating systems shown here as well as larger light commercial heating systems.

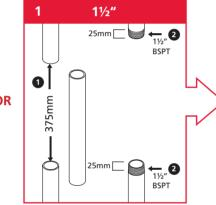


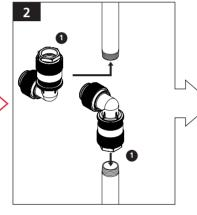


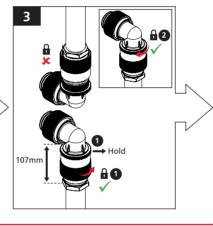
In both diagrams, position **A** is best practice, while **B** is suitable.

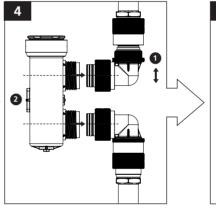
N.B. We firmly recommend MagnaClean DualXP is installed and serviced by a qualified heating engineer. Knurled nuts should be hand-tightened only.

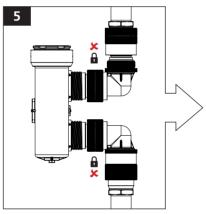


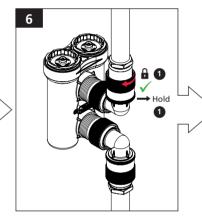


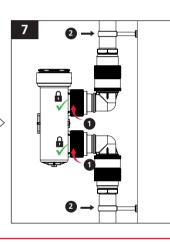












## Servicing



