Plastic Waste Pipe and Fittings Chrome Plated Brass Waste Pipe and Fittings Drain Connectors Mechanical Soil Pipe Boss Connectors Aluminium Roof Flashing (MacFlash)

#### **M**ALPINE Plumbing Products

# SECTION 3

## **Multifit Waste Fittings**

		1¼" Code	1½" Code	2" Code		1¼" Code	1½" Code	2" Code	
		90° Bend	Code	Code		Straight Connector Multifit x			
		MS4	MT4	MZ4		European p x 32mm	•	x 50mm	
						S28L-ISO	T28L-ISO	Z28L-ISO	
		90° Bend N pipe size	Nultifit x Ei	iropean		x 40mm	-	-	
	Cores,	x 32mm	x 40mm	x 50mm		ST28L-ISO	-	-	
		MS4-ISO	MT4-ISO	MZ4-ISO		Adjustable	Straight Co	nnector	
	9	90° Bend N	Aultifit x 32	2mm		)			
		European p	oipe size rin	ng seal		MS18E	MT18E	MZ18E	
		pushfit <b>MS4-32MM</b>	۸ -						
		90° Bend A		weld x		Straight Connector Multifit x plain end*			
		32mm European pipe size ring				plain chu			
		seal pushfi MS4-32SOL				MS18L	MT18L	-	
				-					
	<b>b</b>	<b>90° Bend</b> Multifit x plain end*			T.	Swept Tee			
		MS4L	MT4L	MZ4L		V8M	V1M	V15M	
gs		135° Bend					cl's Too		
Ц.		Loo Della				<b>1<sup>1</sup>/<sub>2</sub>" Equal Slip Tee</b> with universal connections			
Fitt		MS20 MT20	MT20	MZ20					
						-	V1MX	-	
ste		135° Bend	Multifit x p	lain end*		Reducer for Fittings*			
Waste		MS20L	MT20L	MZ20L		1½" x 1¼"	T12M		
						2" x 1¼"	-	ZS26L	
<u>ب</u>		Straight Co	nnector			2" x 1½"	-	ZT26L	
tif		528M	T28M	Z28M					
Multifit		Reducing C	onnector 1	½" x 1¼"		2" x 19/23r	mm -	TUN-2	
S									
		-	ST28M	-					

Fittings marked\* have plain ends which are designed to fit into other fittings or traps with Multifit or universal connection

## **SECTION 3**

	-	1½" Code	2" Code		1¼" Code	1½" Code	2" Code
	Reducer in ABS* 1 <sup>1</sup> / <sub>4</sub> " plain tail to BS EN 1329-1:2000 x 19/23mm universal connection				Straight Co thread x u		
					\$31M	T31M	-
	R16	- * 11/ "	-	Man	Multifit Ta	nk Connect	or
	Reducer in ABS to BS EN 1329 19/23mm univ	-1:2000	х		\$11M	T11M	Z11M
					Multifit Be	ent Tank Co	nnector
	-	R17	-		MS4-TANK	MT4-TANK	MZ4-TANK
	Rubber Reduce				Blanking C	ap for Mult	ifit fittings
	1 <sup>1</sup> / <sub>4</sub> " x 1"/28m <b>T12R</b>	-					
					S23M	T23M	Z23M
	Straight Connector Multifit x BSP female thread			Blanking Cap for waste pipe with universal connection			
	S29	T29	Z29		\$23U	T23U	Z23U
	Straight Conne BSP coupling n		ultifit x		2" Caulking	g Ferrule	
	S29-LN T2	29-LN	-		S21A	T21A	Z21A
P	90° Bend Multi nut	ifit x BSI	P coupling	2	Top Access	n x ABS plai	
	S5M	T5M	Z5M		-	T28M-FIL	-
	95° Bend Multi	ifit x BSI	P coupling		Loose Nut		
60	nut				S8M	T8M	Z8M
	<b>S5M-A</b> T	5M-A	-		Straight Co	onnector pu	shfit to
	<b>135° Bend</b> Mul coupling nut	tifit x B	SP		solvent we		
					S18-ABS	T18-ABS	
	- ST9	0-OUT	-				

## **Flexible Waste Fittings and Non-Return Valves**

Flexible Connector offers maximum flexibility when conventional fittings cannot be used


- Maximum effective length 18"
- PVC Plain spigot to suit Multifit and universal outlet traps or waste fittings. Also suitable for solvent welding to pipe BS EN 1329-1:2000
- Universal outlet connection



FLEXCON1	FLEXCON2	-
Code	Code	Code


Flexible Connector offers maximum flexibility when conventional fittings cannot be used

- Maximum effective length 18"
- Universal connection x 1<sup>1</sup>/<sub>2</sub>" BSP coupling nut



#### **Flexible Fittings**

 These fittings offer complete flexibility for any required angle or offset



#### Universal Connection x Universal Connection FLEXCON3 FLEXCON4 FLEXCON7

#### **Universal Connection x PVC Plain Spigot**

suitable for solvent welding to pipe BS EN 1329-1:2000 FLEXCON5 FLEXCON6 FLEXCON8

Flexible Waste Fittings and Non-Return Valves


56

FLEXCON2-LN

#### **SECTION 3**

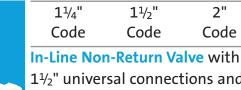
2"

Code



1<sup>1</sup>/<sub>4</sub>" BSP coupling nut x 1<sup>1</sup>/<sub>4</sub>" BSP male thread

#### **Non-Return Valves**




 $1\frac{1}{2}$ " universal connections and top access for cleaning

#### S28M-NRV T28M-NRV




**In-Line Non-Return Valve with** 2" universal connections and top access for cleaning

Z28M-NRV



 $1\frac{1}{2}$ " BSP coupling nut x  $1\frac{1}{2}$ " BSP male thread





**In-Line Non-Return Valve with** 2" BS EN 1329-1:2000 solvent weld connections and top access for cleaning

\_

#### Z28M-NRVS

The above Non-Return Valves are designed to prevent a back flow of water and must be installed in a horizontal position. They must only be used when there is no alternative and on the basis that they are cleaned regularly

-

## Sundry Fittings

## Sundry Fittings

	<b>1</b> ¼"	1½"	2"			
	Code	Code	Code			
R	90° Bend w x BSP coup	90° Bend with BSP male thread				
	<u>51</u>	T1	Z1			
	BSP Nut or					
	S8A	T8A	Z8A			
	BSP Nut co	mpression				
	S8B	T8B	Z8B			
$\bigcirc$	Compressic Copper S13-ISON		Imperial			
			11220			
	BSP Coupli 1:2000 ABS	-				
	solvent wel		, maje be			
	S25	T25	-			
	Trap Inlet R	educer				
	1¼" x 1"					
	<b>S16</b>	-	-			
	1½" x 1¼"	T16	-			
	Blank Cap	with nut fo	r BSP			
	threads					
-	S23	T23	Z23			
	7" Extensio	n Piece eff	ective			
	length 5". A		•			
	shorter on	applicatior	I			
		T22L				
	J22L	1 4 4 L	-			
BSP Femal	le x BSP M	ale Coup	olings			
		<b>1</b> ¼"	11/2"			
		Code	Code			
	BSP Coupli	ng				
	1" length	S12A-1	T12A-1			
	2" length	S12A-2	T12A-2			
	3" length	S12A-3	T12A-3			
	RSD Coupli	ng fluch co	igot			
	BSP Coupli European t	-	•			
	Europeant					

S12A-F T12A-F

### BSP Female x BSP Male Couplings

P Femal	e x BSP Ma	le Coup	olings
		<b>1</b> ¼"	1½"
		Code	Code
	BSP Coupling		
	1¼" x 1"	S12C	-
	1" x ³/4"	\$12D	-
	BSP Coupling	<mark>s</mark> waste c	outlet
	reducer		
	1½" x 1¼"	-	T12
	BSP Coupling	5	
	1 <sup>3</sup> /4" x 1 <sup>1</sup> /2"	-	T12B
	2" x 1½"	-	T12C
	2" x 1¼"	-	T12D
	1½" x 1"	-	T12H
	BSP Coupling	5	
-	1½" x 2"	-	T12E
	1½" x 1¾"	-	T12F
	<sup>3</sup> / <sub>4</sub> " Female B blanking off with <sup>3</sup> / <sub>4</sub> " male	applianc e thread	e valves
	Code	NUT-W	MVALVE
	<b>1" Female Bl</b> a and fittings v		
	Code	NUT-BI	ANK-WH
	1 <sup>1</sup> / <sub>2</sub> " Pipe Cli discharge pip		
	Code	T30-	CLAMP
	Stackable Grause with T30 for a fall of va	-CLAMP	allowing
	Code	T30-	SPACER



## Surefit Waste System

#### **SECTION 3**

	11/4"	<b>1</b> ½"	2"			11/4"	
	Code	Code	Code			Code	e (
	HDPE Whit	t <mark>e Pipe</mark> 3m	lengths	30	Swept Tee		
	HD1-3M	HD2-3M	HD3-3M			V8L	
	Pipe Clip				Swept Tee		
U	\$30	T30	Z30		1½" x 1½"	x 1¼" -	V
	90° Bend				<b>Swept Tee</b> pushfit bra	Surefit x 19r nch	nm
	S4L	T4L	Z4L	6.	1½" x 1½"	x <sup>3</sup> /4" -	V
					1¼" x 1¼"	x <sup>3</sup> / <sub>4</sub> " V24I	-
	Straight Co	onnector					
	\$18L	T18L	Z18L		11/4"	11/2"	2"
					Code	Code	Cod
	Straight Co Surefit	onnector M	ultifit x			onnector to s	
	S28L	T28L	Z28L			1451-1:200	
					S18M	T18M	Z18
	Reducing C	onnector 1	½" x 1¼4"		Wall Flang	e for HDPE p	ipe
	-	T12L	-		<b>S17</b>	T17	-
0	Blank Cap	without nu	t				
	\$23L	T23L	Z23L				
	Reducer fo	r Fittings					
			0				
	<b>2"-1</b> ¼"	1½"-1¼"	<b>2"-1</b> <sup>1</sup> / <sub>2</sub> "				

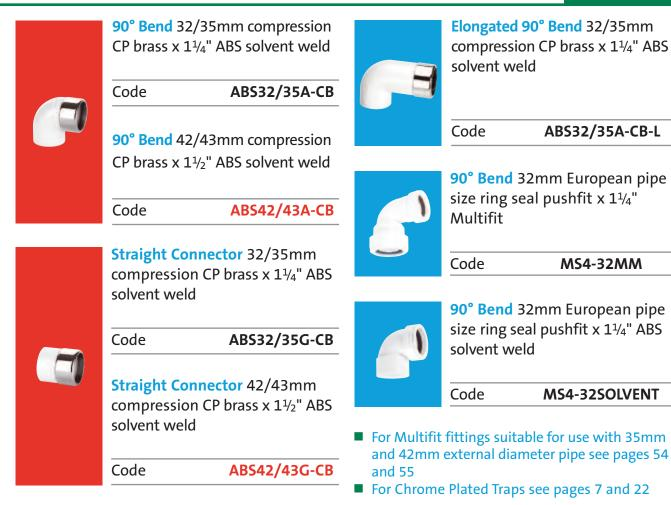
\*BS 5254 size - if connecting to boss size BS 5255 add 5255 to code e.g. S18M 5255

Surefit waste fittings only suitable for M<sup>C</sup>Alpine HDPE waste pipe

## **Chrome Plated Brass Waste Pipe and Fittings**

	European pipe size	1¼" UK pipe size	1 <sup>1</sup> / <sub>2</sub> " UK pipe size
	1m length of CP Brass F	Pipe	
	PIPE32-1000-CB	PIPE35-1000-CB	PIPE42-1000-CB
7 6	CP Pipe Clip		
	S32-CP	S35-CP	Т42-СР
L.	90° Compression Bend		
	32A-CB	35A-CB	42A-CB
Ŧ	135° Compression Bend	1	
	-	35B-CB	42B-CB
	Compression Tee		
	-	-	42E-CB
0	Blanking Cap for above	fitting	
	-	-	40K-CB
	Compression Straight C	onnector	
	32G-CB	35G-CB	42G-CB
6	Wall Flange		
	WALLFLANGE-CP32	WALLFLANGE-CP35	WALLFLANGE-CP42
	Synthetic Rubber Seal R	Reducers for above fittings	
		R/SEAL-35X32	R/SEAL-42X32 R/SEAL-42X35
	ABS Solvent Weld Adapt plastic solvent weld was	tor to convert above fittings te pipe	s to BS EN 1329-1:2000

#### **SECTION 3**



ABS32/35G-CB can be used in conjunction with WALLFLANGE-CP42. As illustrated below



and Fitting Chrome Plated Brass Waste Pipe

## **Drain Connectors and Blanking Off Caps**

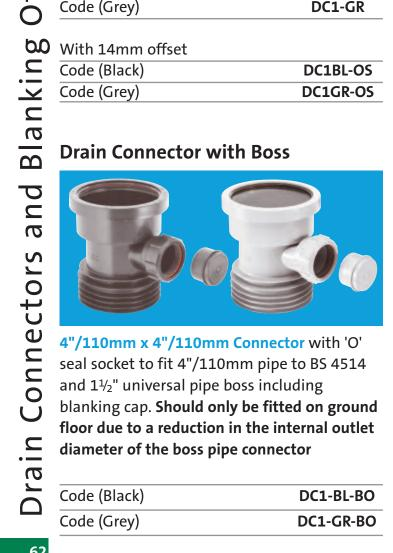
- Manufactured in polypropylene
- Finned seal spigot for internal connection to cast iron, plastic or clay 4"/110mm pipe
- Ideal for low level connections
- Reducers allow for connection to BS EN 1451-1:2000 and BS EN 1329-1:2000 pipe



4"/110mm x 4"/110mm Connector with 'O' seal socket to fit 4"/110mm pipe to BS 4514 Code (Black) DC1-BL Code (Grey) DC1-GR

Code (Black)	DC1BL-OS
Code (Grey)	DC1GR-OS

#### **Drain Connector with Boss**



4"/110mm x 4"/110mm Connector with 'O' seal socket to fit 4"/110mm pipe to BS 4514 and  $1\frac{1}{2}$ " universal pipe boss including blanking cap. Should only be fitted on ground floor due to a reduction in the internal outlet diameter of the boss pipe connector


Code (Black)	DC1-BL-BO
Code (Grey)	DC1-GR-BO

#### Drain Connector 90° Bend



90° Bend 4"/110mm x 4"/110mm with 'O' seal socket to fit 4"/110mm pipe to BS 4514

Code (Black)	DC90-BL
Code (Grey)	DC90-GR



4"/110mm Reducer				
Connector with sealing				
ring to fit to plastic waste				
pipe				
Cada				

	Code
1¼" and 1½"	DC2-BL
2"	DC3-BL



#### 4"/110mm Reducer **Connector** with offset sealing ring to fit to plastic waste pipe $1\frac{1}{4}$ " and $1\frac{1}{2}$ " DC2BL-OS DC3BL-OS

4"/110mm Blanking Cap suitable for sealing cast iron, plastic or clay 4"/110mm pipe

Code

DC4-BL

#### **Temporary Blanking Off Caps**

	<b>Synthetic Rubber Cap</b> for sealing 110mm pipe			
	Code		CAP100	
0	1¼" Code Synthetic R pipe	1½" Code Rubber Cap	2" Code for waste	
	S23MR	T23MR	Z23MR	

## **Mechanical Soil Pipe Boss Connectors**

- Suitable for waste water and condensate discharge
- Simple dry fixing mechanical connection

## Mechanical Soil Pipe Boss Connectors to suit 57mm hole saw size



- Universal connection for pushfit or solvent weld waste pipe
- All boss connectors supplied with fixing tool

#### Two-Piece Cast Iron Soil Pipe Boss Connector to suit 22mm drill size for CONDENSATE DISCHARGE ONLY



4"/100mm x 1¼" pipe Code **BOSS110CAST-BL** 4"/100mm x 1½" pipe Code **BOSS110TCAST-BL** 

**SECTION 3** 

 3½"/90mm x 1¼" pipe

 Code
 BOSS90CAST-BL

 3½"/90mm x 1½" pipe

 Code
 BOSS90TCAST-BL

3"/82mm x 1¼" pipe Code **BOSS82CAST-BL** 3"/82mm x 1½" pipe Code **BOSS82TCAST-BL** 



4"/110mm x 1¼" pipe **BOSSCONN110-BL** Code 4"/110mm x 1<sup>1</sup>/<sub>2</sub>" pipe **BOSSCONN110T-BL** Code 4"/110mm x 2" pipe **BOSSCONN110Z-BL** Code 3"/82mm x 1¼" pipe **BOSSCONN82-BL** Code 3"/82mm x 1<sup>1</sup>/<sub>2</sub>" pipe Code **BOSSCONN82T-BL** 3"/82mm x 2" pipe Code **BOSSCONN82Z-BL** 



4"/110mm x 1¼" pipe Code BOSSCONN110-GR 4"/110mm x 1½" pipe Code BOSSCONN110T-GR 4"/110mm x 2" pipe Code BOSSCONN110Z-GR 3"/82mm x 1¼" pipe Code **BOSSCONN82-GR** 3"/82mm x 1<sup>1</sup>/<sub>2</sub>" pipe BOSSCONN82T-GR Code 3"/82mm x 2" pipe Code **BOSSCONN82Z-GR** 

#### Mechanical Soil and Rainwater Pipe Boss Connectors



Mechanical Soil and Rainwater Pipe Boss Connector for 11/4" pipe

	Code	BOSSCONN1.25BL
J	Code	BOSSCONN1.25GR



Reducer in ABS 1¼" plain tail x19/23mm universal connectionCodeR16-BLCodeR16-GR



Mechanical Soil and Rainwater Pipe Boss Connector for 19/23mm pipe Code BOSSCONN-22MM

#### **Threaded Boss Connectors**



Straight Connector 2" BSP malethread x Multifit2" BSP x  $1\frac{1}{4}$ " Multifit2" BSP x  $1\frac{1}{2}$ " Multifit2" BSP x  $1\frac{1}{2}$ " Multifit2" BSP x 2" Multifit

## Aluminium Roof Flashing (MacFlash)

#### General

- MacFlash Aluminium Roof Flashing offers an alternative to traditional lead roof slates
- The aluminium flashing is manufactured from high grade aluminium and the collar from synthetic rubber, both to British Standards. The collar is die-formed to the aluminium flashing

#### Advantages

- MacFlash is quickly and easily installed and offers cost savings in material and labour
- MacFlash is suitable for flat roofs and for roof pitches up to 45°
- MacFlash has special corrugations that can be easily dressed to form a seal
- MacFlash can be used with flue pipes from condensing boilers

Nominal Pipe Size 4"/110mm pipe Base Measurements 18" x 18"		<b>Nominal Pipe Size</b> 3"/75mm pipe <b>Base Measurements</b> 18" x 18"		
Code	RS1	Code	RS4	
Nominal Pipe Size 4"/110mm pipe Base Measurements 18" x 24"		<b>Nominal Pipe Size</b> 2"/50mm pipe <b>Base Measurements</b> 18" x 18"		
Code	RS2	Code	RS7	
Nominal Pipe Size 4"/110mm pipe Base Measurements 24" x 24"				
Code	RS3			

AND STATISTICS OF CONTRACTOR STATISTICS