

Technical Specification

Sirius three FS 50-250kW

Floor-standing condensing boiler

Suitable for a range of projects including large domestic properties, small commercial premises and medium to large sized applications that require up to 1WM.











Features

Wide range of outputs: 50, 70, 90, 110, 130, 150, 200, 250kW

Modulation ratio of up to 9:1

Gross seasonal efficiency up to 97.5%

Supplied with the latest Siemens controls

QA75 Twist Knob Controller

Can be programmed to work with solar thermal, biomass and buffer tanks

Suitable for LPG conversion

Lightweight stainless steel heat exchanger

Integrated Low Loss Headers and Plate Heat Exchangers (available as options)

Very compact design with casters on the bottom of larger output boilers

1" flow and return connections (50-70kW)

Integrated Cascade function

0-10 volt connection

Weather compensation

Low NOx under 24.7mg/kW

ERP compliant

Certified for the ETL*

5 year parts and labour warranty**

Benefits

Suitable for a wide range of commercial applications

Wide modulation ratio reduces constant on/off cycling to improve efficiency and boiler longevity

Reduced energy consumption

State of the art PCB offering improved control options

Simple descriptive display and easy to use advanced programming functions

Sustainable, energy efficient solution across complete range

LPG conversion kits available for off-grid applications

Reliable and energy efficient heat transfer

Professional finish, easier to install, offers a reduced footprint

Boilers will pass through 700mm doors. Easier to position when space is at a premium

Avoids major pipework modification

Up to 16 boilers can be managed by the Siemens controller

Provides a quick and simple interface with BMS

To reduce operation costs

Minimises impact on the environment

Reduce carbon emissions and improve efficiencies in support of government targets

Part of the Enhanced Capital Allowance (ECA) tax scheme for businesses

For complete peace of mind

Specification

Performance	Fuel Type		Sirius three FS 50	Sirius three FS 70	Sirius three FS 90	Sirius three FS 110
Output @ 80/60°C	NG	kW	45.1	65.1	85.1	102
Output @ 50/30°C	NG	kW	48.6	70.3	92.2	110.2
nput (Gross) Maximum	NG	kW	51.4	74.3	97	116.4
nput (Net) Maximum	NG	kW	46.3	67.0	87.8	104.9
Output @ 80/60°C	LPG	kW	45.1	65.1	85.1	102
Output @ 50/30°C	LPG	kW	48.6	70.3	92.2	110.2
nput (LPG) (Gross) Maximum	LPG	kW	51.4	74.3	97.5	116.4
nput (LPG) (Net) Maximum	LPG	kW	47.3	68.4	89.8	107.2
Efficiency	Value %					
Efficiency @ 80/60°C - 100% Load	% Gross		87.8	87.6	87.7	87.6
Efficiency at 50/30°C - 100% Load	% Gross		94.6	94.6	95.1	94.7
Efficiency @ 30% Load	% Gross		97.1	96.8	96.9	96.8
Current Building Regulations - Part L2 Seasonal Efficiency	% Gross		97.1	96.9	97.0	96.9
ErP efficiency rating	70 G1033		A	A	N/A	N/A
Gas					TW/A	IN/A
Gas Consumption (Natural Gas)	m³/h		4.9	7.07	9.25	11.1
Gas Consumption (LPG)	Kg/h		3.59	5.19	6.79	8.15
nlet Gas Pressure (Natural Gas - G20)	m/bar		-	20		
nlet Gas Pressure (LPG - G31)	m/bar			37		
Gas Connection Size	inch		3/4	3/4	1	1
Gas Connection Type	111011		/4	Male Thread	<u>'</u>	
Flue				Wale Thiod	и	
Flue Gas Volume at 80/60°C (NG)	m³/h at STP		67.6	97.7	127.6	147.2
Flue Gas Volume at 50/30°C (NG)	m³/h at STP		62.8	90.5	117.7	136.2
Flue Gas Volume at 80/60°C (LPG)	m³/h at STP		61.5	88.9	114.1	139.3
Flue Gas Volume at 50/30°C (LPG)	m³/h at STP		57.1	82.4	105.2	128.9
Max Flue Gas Pressure @ Outlet (B23)			07.1	200	100.2	120.0
Hydraulic	ра			200		
Nater Flow Rate @ 15°C ΔT	I/s		0.72	1.04	1.36	1.63
Water Flow Rate @ 20°C ∆T						1.22
	1/s		0.54	0.78	1.02	
Nater Flow Rate @ 30°C ΔT	kW		0.36	0.52	0.68	0.81
Hydraulic Resistance @ 15°C ΔT	kPa		94	52	40	40
-lydraulic Resistance @ 20°C ΔT	kPa		54	32	22	22
-lydraulic Resistance @ 30°C ΔT	kPa		22	18	10	11
Vater Content	litres		3	5	9	10
Flow & Return Connection Size	inch		1	1	1½	11/2
Flow & Return Connection Type				Male Thread	d	
Flue Connection Size	mm		80/125	80/125	110/160	110/160
Maximum Boiler Operating Pressure	bar			4	4	
Minimum Boiler Operating Pressure	bar			-	1	
Maximum Flow Temperature	°C		85			
General						
Appliance Dry Weight	Kg		60	70	104	109
NOx Level (Dry @ 0% O ₂)	mg/kWh		29.8	34.8	39.5	24.7
CO ₂ Content – Natural Gas	%		8.5 - 9	8.5 - 9	8.5 - 9	9 - 9.2
CO ₂ Content – LPG	%		9.5 - 10	9.5 - 10	9.9 - 10	9.5 - 10
High Level Ventilation (BS 6644)	cm ²		93	134	175	210
Low Level Ventilation (BS 6644)	cm ²		185	268	350	418
Electrical						
	24/					
Power consumption	W		100	117	146	185

Sirius three FS 130	Sirius three FS 150	Sirius three FS 200	Sirius three FS 250
121	140	184	238
130	150	200	250
137.4	158.6	212	266.4
123.8	142.9	191.0	240.0
121	140	184	238
130	150	200	250
137.4		212	
	158.6 146.0		266.4 245.4
126.6	140.0	195.3	243.4
88.4	88.4	87.7	87.4
95.1	95.1	93.9	93.9
97.8	97.8	98.3	98.3
97.3	97.3	97.5	97.5
N/A	N/A	N/A	N/A
TW/FA	14//	14/74	14/74
13.1	15.1	20.2	25.4
9.8	11.3	14.8	18.6
	17-	-25	
		-45	
1	1	1½	1½
	Male 7	Thread	
181	208	331	422
166	191	303	386
207	240	320	400
190	219	292	367
170	280	230	280
2.08	2.71	3.19	3.99
1.56	1.80	2.39	2.99
1.0	1.2	1.6	2.0
69	70	67	65
41	41	41	41
18	20	20	22
10	11	13	15
	11/2	2	2
1½		Z Thread	
110/160	110/160	150	150
		3	
		1	
		5	
126	132	212	232
17	23	37	39
9.2 - 9.4	9.2 - 9.4	9.2 - 9.4	8.8 - 9
10 - 10.2	10 - 10.2	10.2 - 10.4	10.2 - 10.4
275	317	424	534
550	634	848	1068
	201	210	.000

187

283

230 v 1 Ph 50 Hz

242

369

Single boiler outputs

50kW to 250kW

Gross seasonal efficiency

Up to

97.5%

Modulation ratio

Up to **9:1**

Cascade output

Up to **1MW**

High efficiency condensing boilers

Designed to meet carbon reduction targets

Lifetime service and support

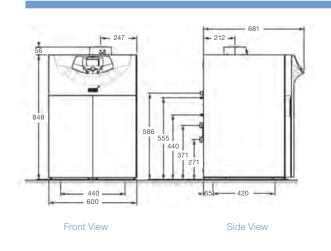




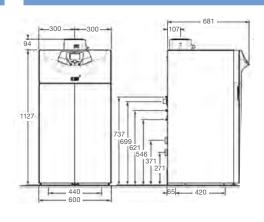


Dimensions

Sirius three FS 50/70kW



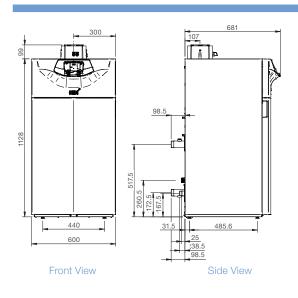
Sirius three FS 90/110kW



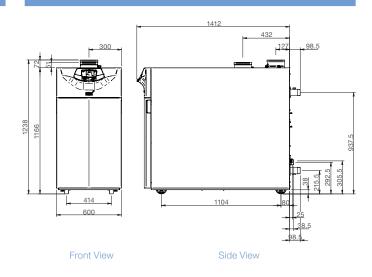
Front View

Side View

Sirius three FS 130/150kW



Sirius three FS 200/250kW















sales 0345 070 1055 technical 0345 070 1057 web pottertoncommercial.co.uk

Registered office address: Baxi Heating UK, Coventry Road, Warwick, CV34 4LL

